

September 2009 - Rhenman Healthcare Equity L/S

Monthly Update


The third quarter represented an upswing for the fund of circa 7% after fees (in Euros) which may be compared to the annual goal of 15% before fees. The Swedish Krona's increase in value has taken a pause and the development in September was about the same for the fund's different share classes. We believe the outlook for the fund is promising, particularly for our American, export-orientated companies that now have a very favorable dollar exchange rate.

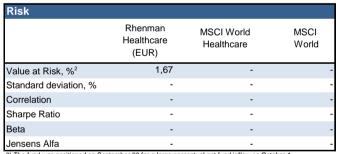
An important event for the month was President Barack Obama's speech to Congress, which became the starting point for hard negotiations in the Senate Finance Committee. The Republican Party as well as some conservative Democrats are fiercely fighting a reform containing a "public plan". It is probable that any eventual compromise in the health care reform issue will be found in a solution to this question which deals with the conditions for the long term evolution for the whole sector.

The fund had modest growth during the month and the period was rather eventless. Our expectations were somewhat higher because we believed that when the healthcare reform issue would come closer to a compromise this would strengthen confidence in the stock market. This has not yet happened. The fact that several new special taxes have been proposed to finance the reform may have actually hampered the stock market, particularly for managed care companies and medical technology companies. However, we believe our sector will be positively impacted by what we believe will be good reports for the third quarter and that the companies will see good prospects for the fourth quarter and next year.

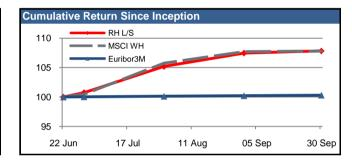
To the fund's positive performance Bayer, Abbott (a former problem child in the fund) and Gerresheimer have contributed the most whilst CVS, Medtronic and Wellpoint have contributed the most negatively. Among the top five holdings Biogen has been replaced by Merck & Co, Inc.

Return			
	Rhenman Healthcare (EUR)	MSCI World Healthcare ¹ (EUR)	3 Month Euribor
2009 August	0,33%	0,12%	0,09%
Since Start	7,83%	7,82%	0,31%
12m Rolling	=	-	-





²⁾ The fund was positioned on September 30 for a large percentual net fund inflow on October 1. Some fields are intentionally left blank as there are too few historical datapoints to be meaningful.



	Rhenman Healthcare (EUR)		Largest Long Positions (% of equity)					
Long ²		115,2%	Abbott Laboratories	5,3%				
Short ²		6,3%	Merck & Co Inc	5,0%				
Gross ²		121,5%	Gilead Sciences Inc	5,0%				
Net ²		108,9%	Baxter International Inc	4,8%				
			CVS Caremark Corp	4,6%				
Net⁴		84,3%						

⁴⁾ Adjusted for net fund inflow

Monthly Per	Monthly Performance (IC1 EUR, since inception, net of fees), %													
Year	Jan	Feb	Mar	Apr	May	Jun	Jul	Aug	Sep	Oct	Nov	Dec	YTD	
2009						0.75	4 41	2 17	0.33				7 83	

NAV (IC1 EUR)													
Year	Jan	Feb	Mar	Apr	May	Jun	Jul	Aug	Sep	Oct	Nov	Dec	
2009						100.75	105.19	107.47	107.83				

NAV (RC1 SEK)												
Year	Jan	Feb	Mar	Apr	May	Jun	Jul	Aug	Sep	Oct	Nov	Dec
2009						99,74	99,92	101,00	101,51			

NAV (RC2 SEK)												
Year	Jan	Feb	Mar	Apr	May	Jun	Jul	Aug	Sep	Oct	Nov	Dec
2009						99,74	99,98	101,12	101,68			



Fund characteristics

- Target annual returns in excess of 15% (before fees) with a volatility below the stock market
- · Long-term investment horizon but active trading around holdings
- Roughly equal allocation to small-, mid- and large-cap companies
- Typically 60-70 positions out of a 500 company universe
- Portfolio company size > USD 200 million
- · Cash flow positive companies are predominant

Key Data

· Base currency:

• Subscription/redemption frequency:

· Share classes:

· Minimum initial investment:

· Minimum top-up investment:

· Management fee:

· Benchmark:

• Performance fee (quarterly):

· Soft close:

· Hard close:

• Dividends:

• Legal Structure:

• Fund Management Company:

• Fund Promotor (Sponsor):

• Investment Manager:

• Placement and Distribution Agent:

• Custodian Bank and Paying Agent:

• Prime Broker:

External Auditor:

Swedish registration:

· ISIN:

· Bloomberg ticker:

· Lipper Reuters ticker:

Telekurs ticker:

EUR

Monthly (T-3)

(R) Retail class / (I) Institutional class

RC1 = SEK 250 000 RC2 = SEK 2 500 000 IC1 = EUR 250 000

No minimum

RC1 = 2 %, RC2 = 1,5 %, IC1 = 1,5 %

Euribor 90D

20 % (high water mark)

EUR 500m EUR 1bn

R = Only capitalization

I = Capitalization + Distribution

Open-ended FCP (Fonds Commun de Placement) under

Part II of the Luxembourg Law on Investment Funds (20 Dec, 2002)

SEB Fund Services S.A. SEB Fund Services S.A.

Rhenman & Partners Asset Management AB Rhenman & Partners Asset Management AB

Skandinaviska Enskilda Banken S.A. Skandinaviska Enskilda Banken AB (publ)

PricewaterhouseCoopers (PwC)
Registration process initiated

RC1 = LU0417597712, RC2 = LU0417590817, IC1 = LU0417598108

RC1 = RHLSRC1 LX, RC2 = RHLSRC2 LX, IC1 = RHLEIC1 LX

RC1 = 68014067, RC2 = 68015239, IC1 = 65147588 RC1 = 10239523, RC2 = 10239528, IC1 = 10034579

This material has been prepared for professional investors. Rhenman & Partners Asset Management AB (Rhenman & Partners) when preparing this report has not taken into account any one customer's particular investment objectives, financial resources or other relevant circumstances and the opinions and recommendations herein are not intended to represent recommendations of particular investments to particular customers. All securities' transactions involve risks, which include (among others) the risk of adverse or unanticipated market, financial or political developments and, in international transactions, currency risk. Due care and attention has been used in the preparation of this forecast information. However, actual results may vary from their forecasts, and any variation may be materially positive or negative. Forecasts, by their very nature, are subject to uncertainty and contingencies, many of which are outside the control of Rhenman & Partners. Rhenman & Partners cannot guarantee that the information contained herein is without fault or entirely accurate. The information in this material is based on sources that Rhenman & Partners be to be reliable. Rhenman & Partners are however not guarantee that all information is correct. Furthermore, information and opinions may change without notice. Rhenman & Partners is under no obligation to make amendments or changes to this publication if errors are found or opinions or information change. Rhenman & Partners is the owner of all works of authorship including, but not limited to, all design, text, sound recordings, images and trademarks in this material unless otherwise explicitly stated. The use of Rhenman & Partners' material, works or trademarks is forbidden without written consent except were otherwise expressly stated. Furthermore, it is prohibited to publish material made or gathered by Rhenman & Partners